



# GFOA-PA – 2024 Annual Statewide Conference Economic Update

Hershey, PA May 21<sup>st</sup>, 2024

#### **PSDLAF**

Pennsylvania School District Liquid Asset Fund 2101 Oregon Pike, Suite 200 Lancaster, PA 17601 1-866-548-8634

> PSDLAF@pmanetwork.com psdlaf.org

For Informational Purposes Only

### **Overall Market Outlook**

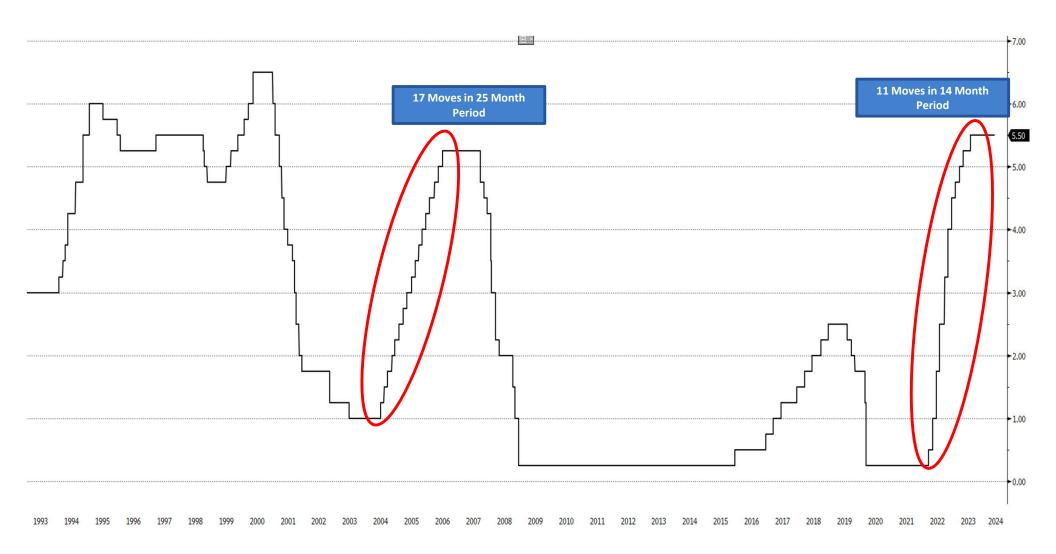
- ▶ Multiple Federal Reserve Rate Cuts in 2024
- ▶ Lagging Impacts of Tighter Monetary Policy Create Growth Headwinds
- ► Market Volatility Continues on Economic and Policy Uncertainty
- Domestic and International Geopolitical Risks in Focus
- ▶ Corporate Balance Sheets Supportive, Signs of Consumer Stress
- ▶ Outlook for Solid Returns Across Asset Classes in 2024

# The Fed Balancing Act



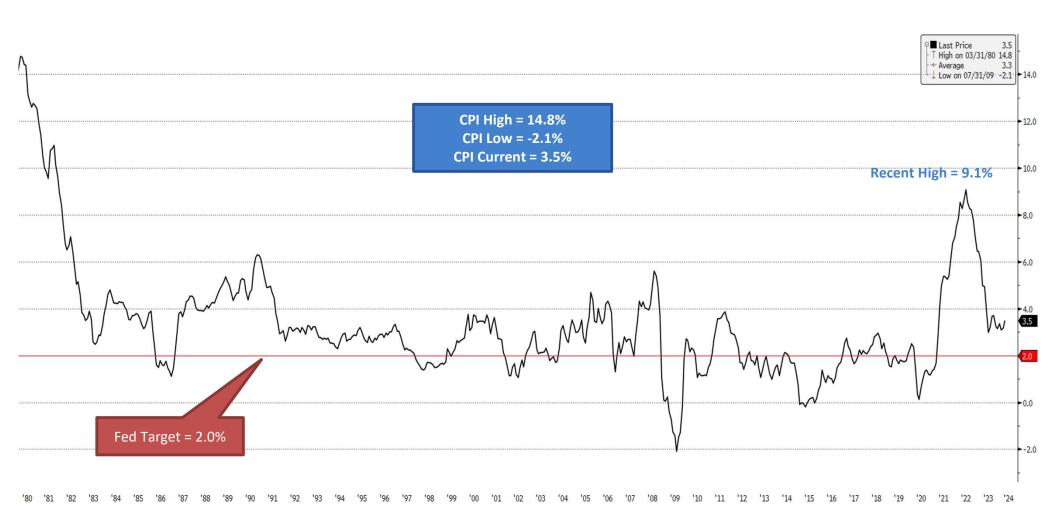


### Historical Fed Funds Rate (Upper Bound since 1993)



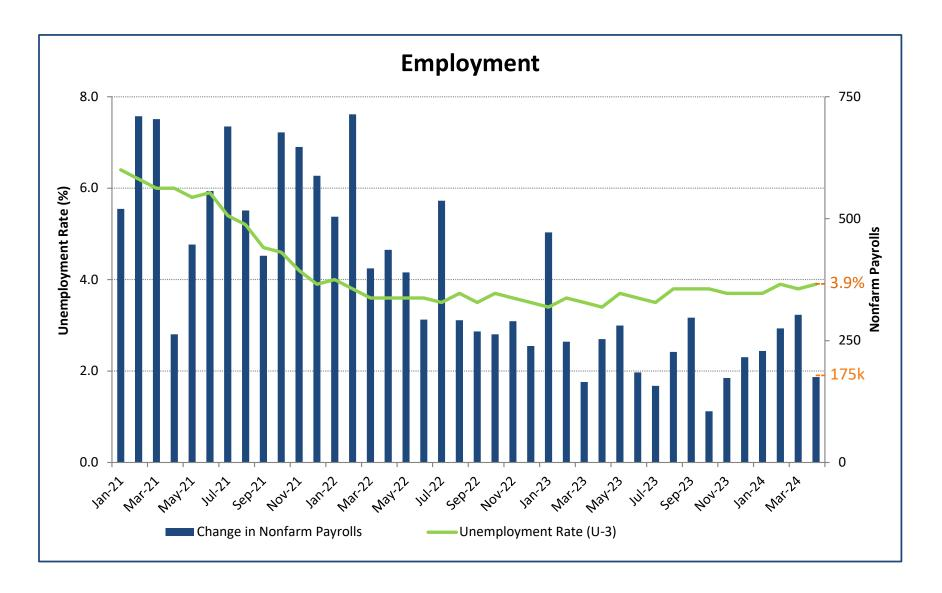
## Consumer Price Index (CPI) since 1980

Year-Over-Year change





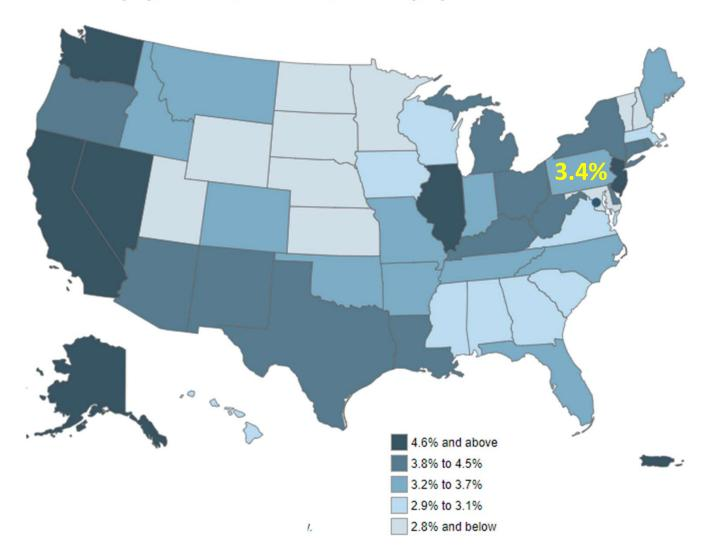
# **Employment**





# **Employment**

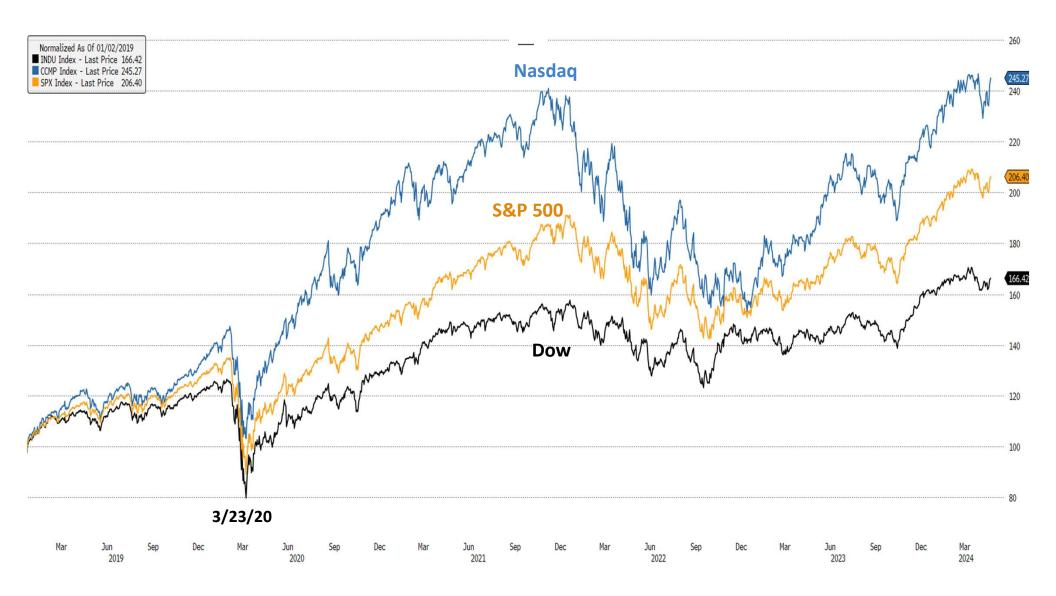
#### State unemployment rates, March 2024, seasonally adjusted



https://www.bls.gov/charts/home.htm

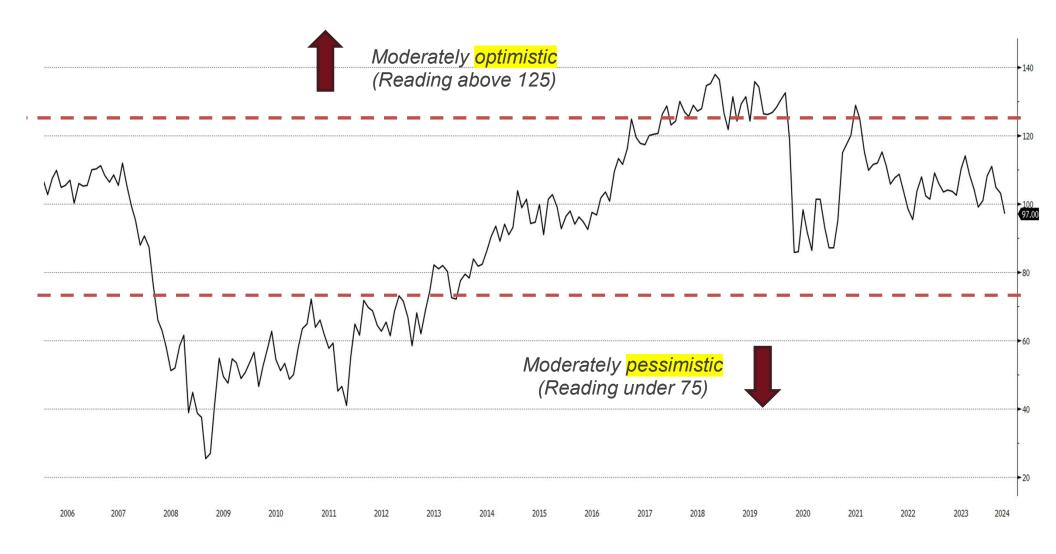


# **Equity Market Overview**





### **Consumer Confidence**





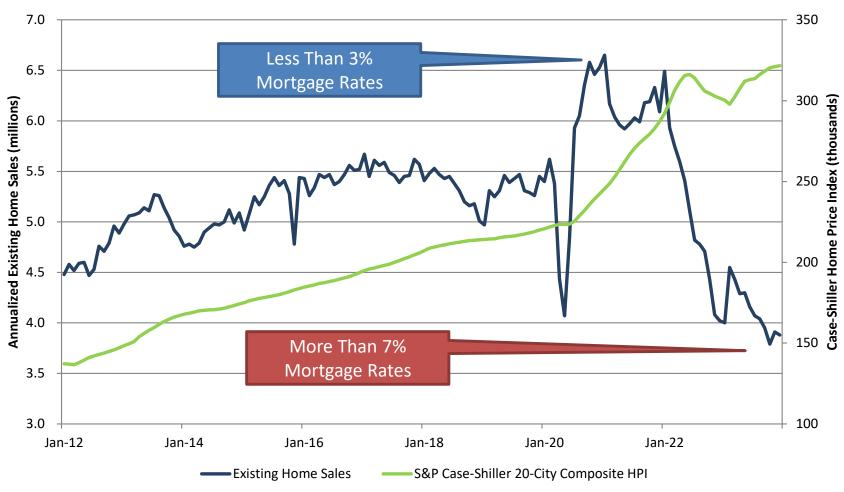
# Credit Card Debt vs. Wages

Credit Card Debt and Delinquencies vs Wages



### **Home Prices**

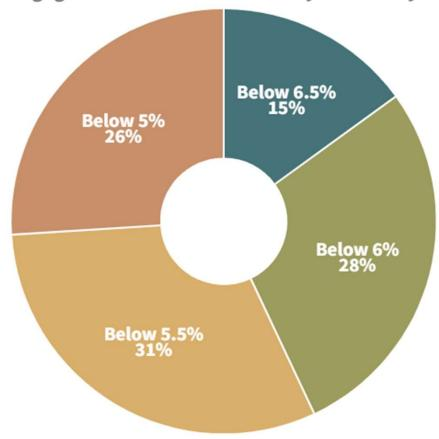
#### **Rising Prices as Sales Moderate**





### **Home Prices**

How far do mortgage rates need to fall before you will buy a home?



Bankrate.com US National Average 30yr. Mortgage Rate = **7.21%** (as of 5/14/24)

Source: U.S. News • Survey of 1,200 Americans who plan on buying a home with a mortgage in 2024, conducted Feb. 28 to March 4, through PureSpectrum.

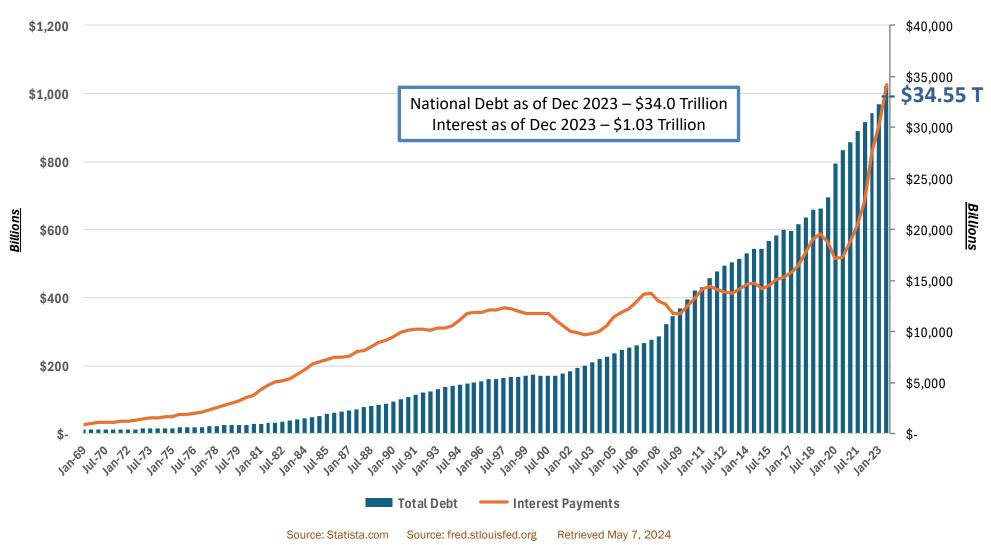


### Inflation pressure- Energy and Fuel



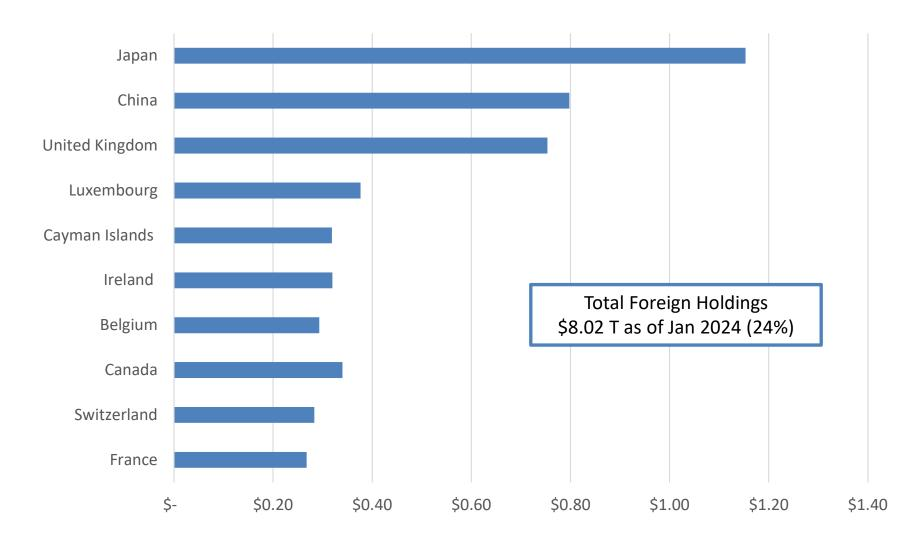
### Total US National Debt vs Interest Expense







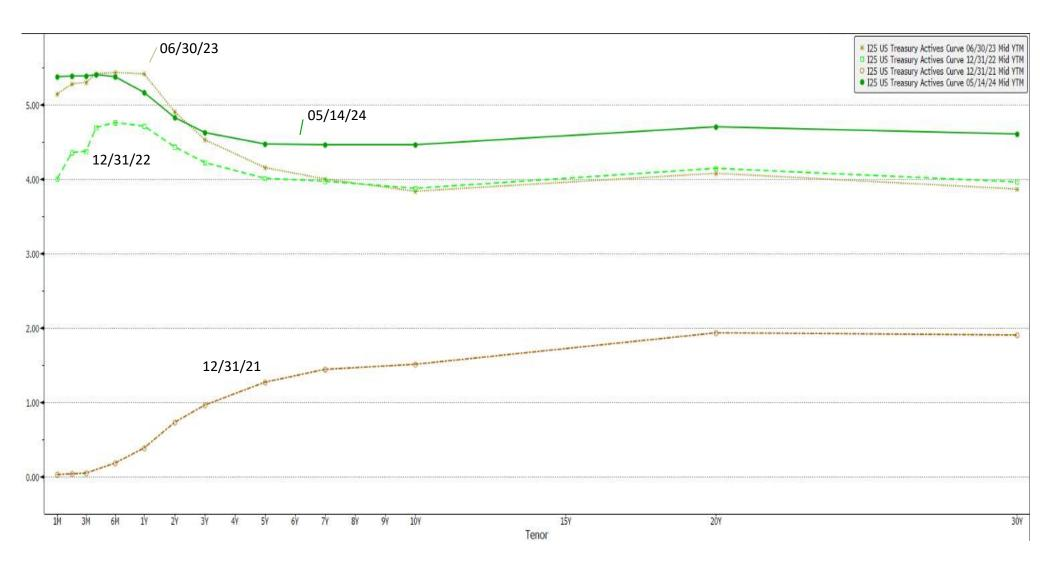
### Major Foreign Holders of United States Treasury Securities (Trillions)



Source: Statista. (2023, October 8). Major foreign holders of U.S. treasury securities as of January 2024 (in billion U.S. dollars) [Graph]. In Statista. Retrieved May 7, 2024



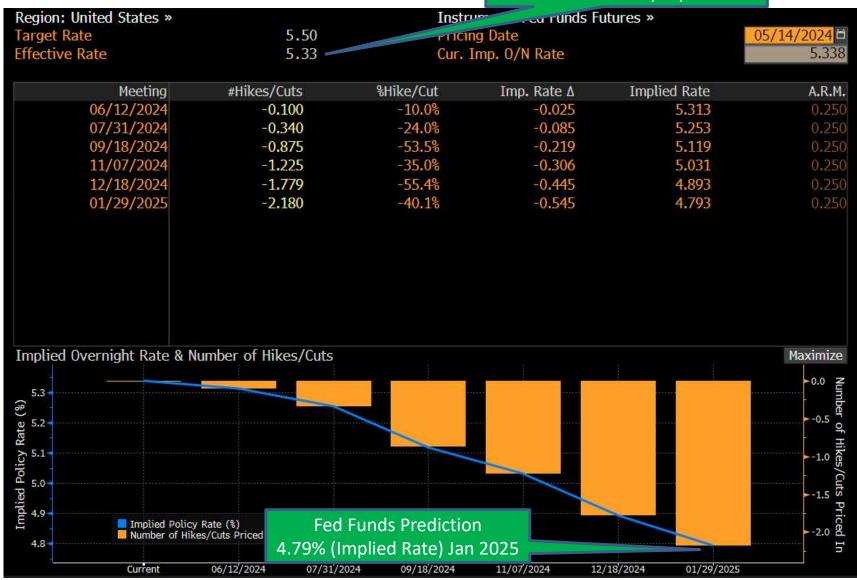
# US Treasury Yield Curve (As of 5/14/24)





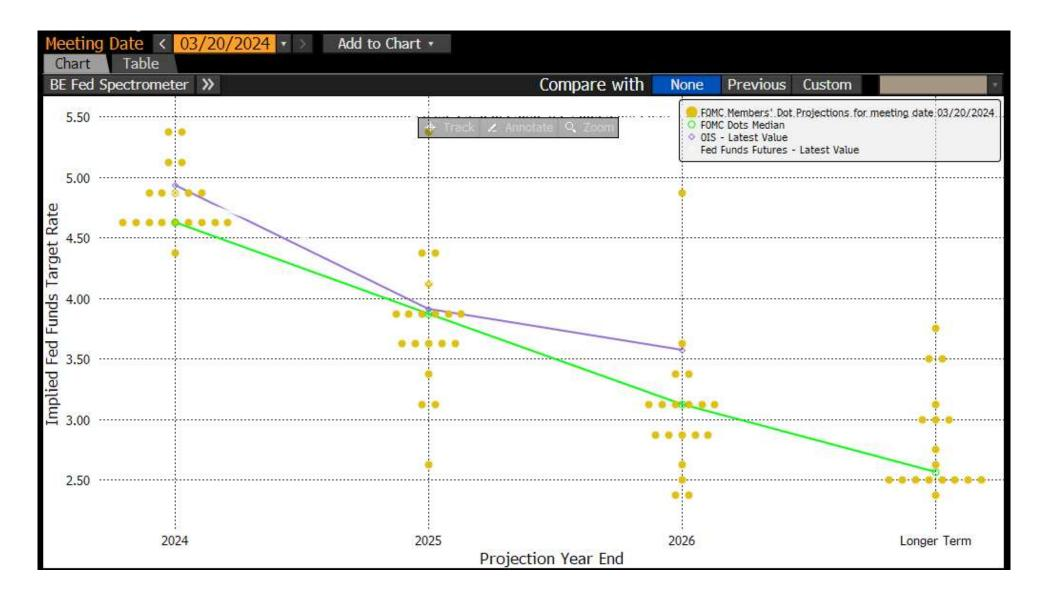
### Fed Funds Rate & Futures

Fed Funds Rate (Effective Rate) 5.33% as of 5/14/24



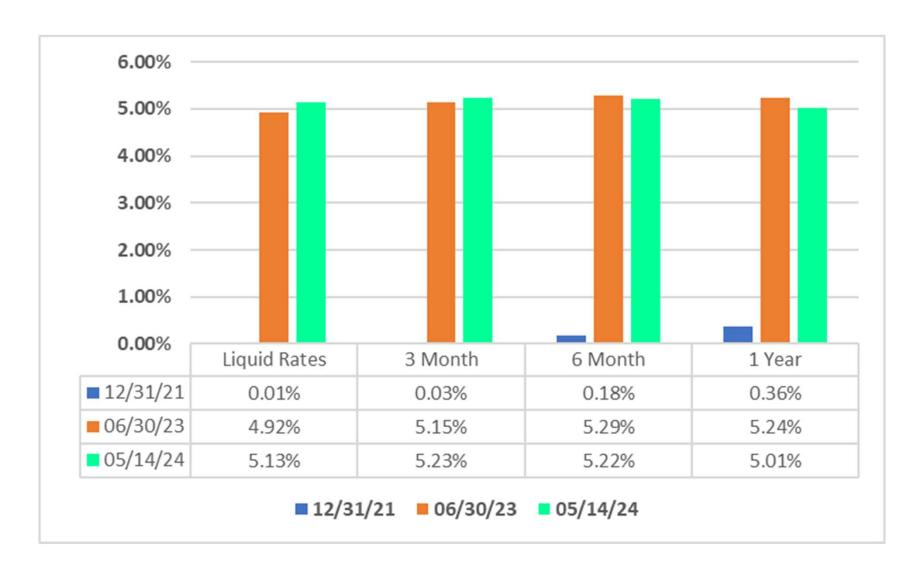


### Fed Expectations – FOMC Dot Plot (as of 5/14/24)





### US Treasury Short-Term Rates (as of 5/14/24)





# Questions



### Disclaimer

Securities, public finance services and institutional brokerage services are offered through PMA Securities, LLC. PMA Securities, LLC is a broker-dealer and municipal advisor registered with the SEC and MSRB, and is a member of FINRA and SIPC. PMA Asset Management, LLC, an SEC registered investment adviser, provides investment advisory services to local government investment pools. All other products and services are provided by PMA Financial Network, LLC. PMA Financial Network, LLC, PMA Securities, LLC and PMA Asset Management, LLC (collectively "PMA") are under common ownership.

Securities and public finance services offered through PMA Securities, LLC are available in CA, CO, FL, IL, IN, IA, MI, MN, MO, NE, NY, OH, OK, PA, SD, TX and WI. This document is not an offer of services available in any state other than those listed above, has been prepared for informational and educational purposes and does not constitute a solicitation to purchase or sell securities, which may be done only after client suitability is reviewed and determined. All investments mentioned herein may have varying levels of risk, and may not be suitable for every investor. PMA and its employees do not offer tax or legal advice. Individuals and organizations should consult with their own tax and/or legal advisors before making any tax or legal related investment decisions. Additional information is available upon request.

For more information visit www.pmanetwork.com

©2024 PMA Financial Network, LLC